



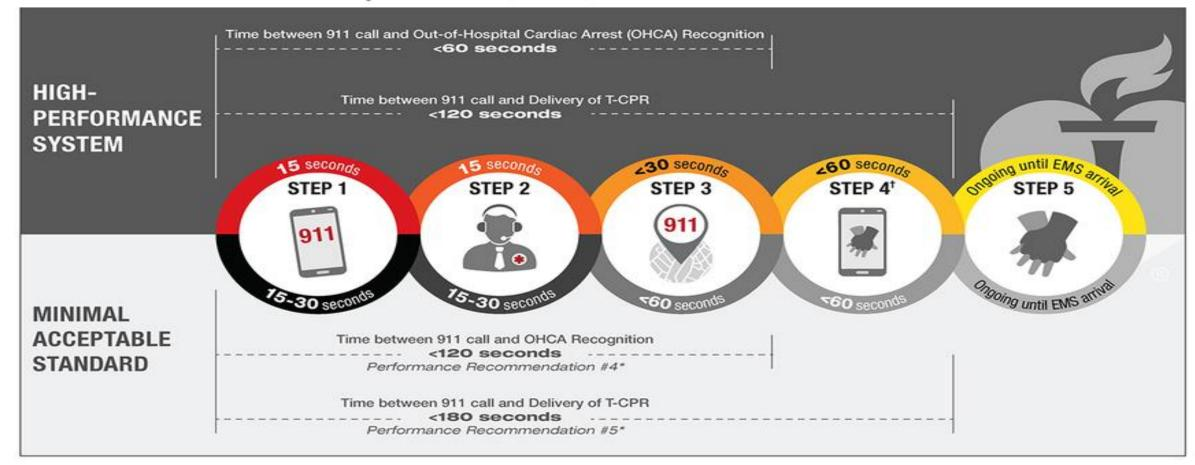








#### Telephone CPR (T-CPR) Time Interval Standards



STEP 1

911 call connects to Primary Public Safety Answering Point (PSAP) STEP 2

Primary PSAP connects to Emergency Medical Dispatch (EMD) PSAP STEP 3

Address acquisition

STEP 4<sup>†</sup>

Recognition of OHCA


1. Call taker verbally

recognizes OHCA
2. Instructions started for T-CPR

STEP 5

Delivery of first T-CPR compression and continued T-CPR support














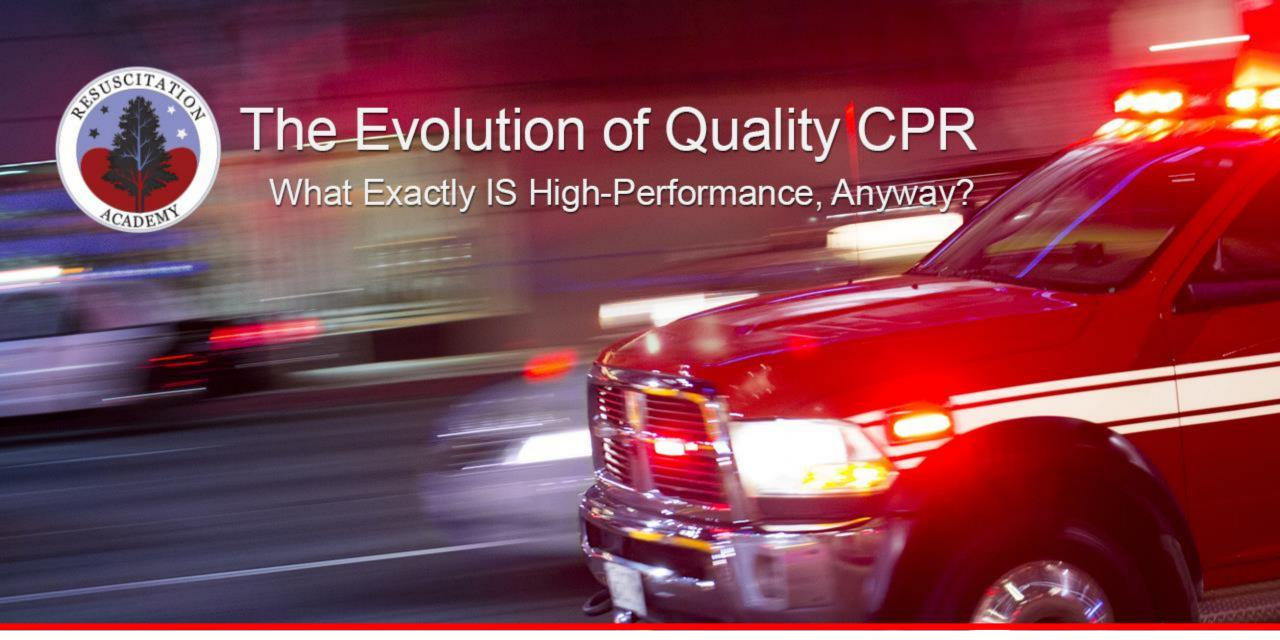


































# **Suggested Resources and Assorted Links:**

#### Resuscitate! FREE ebook!

resuscitationacademy.org

#### **IOM-NAS** documents

nationalacademies.org/hmd/Reports/2015/Strategies-to-Improve-Cardiac-Arrest-Survival.aspx

# **HEARTSafe Community**

Heartsafe-community.org

